
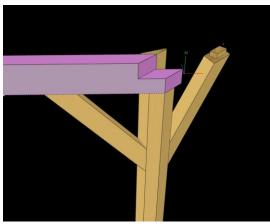
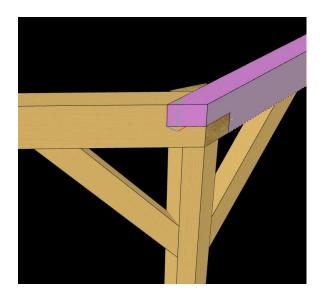
## How does This building Work and How would I assemble it?

## Please see information below

Post and The Ring Beam Construction:







## **Roof Construction:**

First fit the King Rafters and King Post, followed by the Support Beams and the Side Rafters:

